



The more that you read, the more things you will know. The more that you learn, the more places you'll go!

Dr. Seuss



#### What is Phonics?

All words are made up of individual **sounds**. These sounds are merged together to form words.

e.g. in 'mat' we have the sounds 'm', 'a', 't', ship – 'sh', 'i', 'p'.

Click A grapheme is another name for the letters we use to write the sound.



#### The English language is a complex code...

- We have 26 letters, 44 sounds and 150+ ways of writing those sounds!!
- It is the most difficult language to crack!
- We need to make sure our children learn these sounds quickly and that they are embedded.
- The best way to do that is have fun learning, but also repeat, practise and repeat again and again and again!



#### The English language is a complex code...

It would be easy if we only had to learn Set 1 and Set 2 sounds.

ay	igh
play	right
eight	spie
cake	kite
straight	fly


Set 3 sounds



#### How to say the sounds

Avoid adding uh to Consonants.

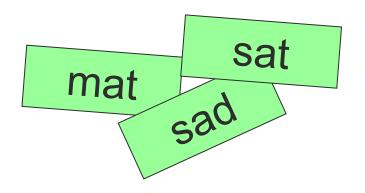
Pure sounds video






#### **Systematic Approach**










#### **Speed Sounds Set 1**

#### **Consonant sounds – stretchy**

f	l	m	n	r	S	V	Z	sh	th	ng
										nk )

#### **Consonant sounds – bouncy**



#### **Vowel sounds – bouncy**

#### **Vowel sounds – stretchy**

	a	е	i	0	u	ay	ee	igh	OW
1						∥ <i>J</i>		) J	l .

#### **Vowel sounds – stretchy**

	00	00	ar	or	air	ir	ou	oy
١.								_




#### **Speed Sounds Set 2**

**Consonant sounds – stretchy** 

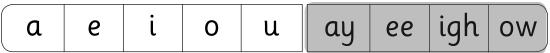
f	l	m	n	r	S	V	Z	sh	th	ng
										nk )

Consonant sounds – bouncy



**Vowel sounds – bouncy** 

**Vowel sounds – stretchy** 



**Vowel sounds – stretchy** 

00	00	ar	or	air	ir	ou	oy
----	----	----	----	-----	----	----	----



## **Speed Sounds Set 3**

#### **Consonant sounds**

f		m							th	ng
ff	ll	mm	nn	rr	SS	ve	ZZ	ti		nk
ph	le	mb	kn	wr	se		S	ci		
					С		se			
					ce					

b bb	c k	d dd	g aa	h	j	p pp	qu	w wh	Х	y	ch tch
	ck ch		33		ge dge						


#### Vowel sounds

a	е	i	0	u	ay	ee	igh	ow
	ea				<del>a-e</del>	e-e	igh i-e	<u>о-е</u>
					ai	y	ie	oa
						ea	i	0
						е	y	

00	00	ar	or	air	ir	ou	oy	ire	ear	ure
û-e			oor	are	ur	ow	oi			
ue			ore		er					
ew			aw							
		'	au							



## Name the pictures







#### **Picture Phrases**












#### **Teaching letter formation**

#### Handwriting phrases for helping your child to form letters

This works best if your child practises for a short time every day.

- 1. Show the picture side and air-write as you say the phrase.
- 2. Ask your child to practise in the air with you.
- 3. Using a sharp pencil and sat at a table, encourage your child to have a go.
- 4. Praise your child for their efforts.
- m Maisie, mountain, mountain
- a round the apple, down the leaf
- S slither down the snake
- d round his bottom, up his tall neck and down to his feet
- t down the tower, across the tower
- i down the body, dot for the head
- n down Nobby, over his net
- p down the plait and over the pirate's face
- g round her face, down her hair and give her a curl




#### What can I do?

- 1. Use pure sounds, not letter names
- 2. Teach the picture names
- 3. Practise reading sounds speedily 'review, review, review'
- 4. Use the handwriting phrases for writing only



#### Sounds + blending = reading



Sound blending video



#### Fred Talk and sound blending



M

a

t

mat



#### 'Special Friends', 'Fred Talk', read the word



# spray

crawl



#### Fred Talk routine

- 1. Say the word in sounds as Fred e.g. c-a-t.
- 2. Ask your child to repeat. Can they 'jump-in' with the whole word?
- 3. Say the word in sounds followed by the whole word e.g. c-a-t, cat
- 4. Ask your child to repeat





#### Fred games and Fred talk throughout the day

Shall we have some I-u-n-ch?

What would you like to p-l-ay?

Let's put on your c-oa-t.









Read Write Inc. Phonics
Parents' Meeting
Listening to your child read

#### 'Three with me, four at home'

Accuracy


Fluency

Comprehension

Read and enjoy at home




#### Reading books to take home





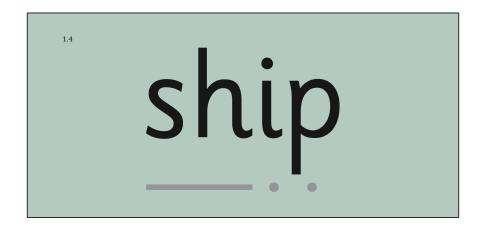


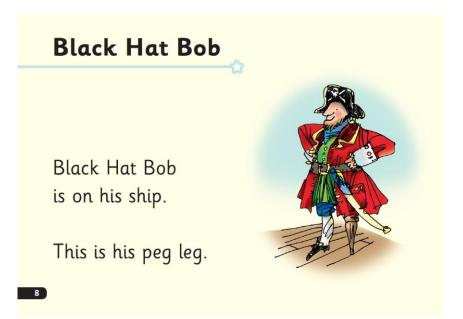






#### 'Special Friends', 'Fred Talk', read the word







#### **Red Words**

Ι

## said

This is Red Hat Rob.




"I will grab that cash box," he said.





#### **Book Bag Books**

- Extra reading practice at home
- Uniquely matched to the *Read Write Inc.* Phonics Storybooks.
- Reinforce children's learning of phonics at the appropriate level.
- Helps to make even faster progress in reading.













#### What can you do?


- Listen to your child read the same Storybook again and again
- Encourage them to use 'Special Friends', 'Fred Talk', 'read the word'
- Discuss the story and encourage their storyteller voice.




### Repeated readings Again! Again!


### Children are wired to thrive on repetition













## 10 things your child learns when you read aloud stories and poems every day

- 1. Sustain attention
- 2. Appreciate rhythm and rhyme e.g. We're Going on a Bear Hunt
- 3. Build pictures in their minds from the words on the page
- 4. Understand humour and irony
- 5. Use new words and phrases in different contexts and later in writing
- 6. Learn new vocabulary and knowledge of the world
- 7. Think about characters' feelings and use appropriate voices
- 8. Follow a plot with all its twists and turns
- 9. Understand suspense and predict what's about to happen next
- 10. Link sentences and ideas from one passage to the next



#### **Top Tips - Storytime**

- Make it a treat
- 2. Make it a special quiet time
- 3. Show curiosity
- 4. Read story once without stopping
- 5. Chat about the story
- 6. Avoid testing with questions
- 7. Link to other stories and experiences
- 8. Read favourites over and over again
- 9. Use different voices
- 10. Love the book







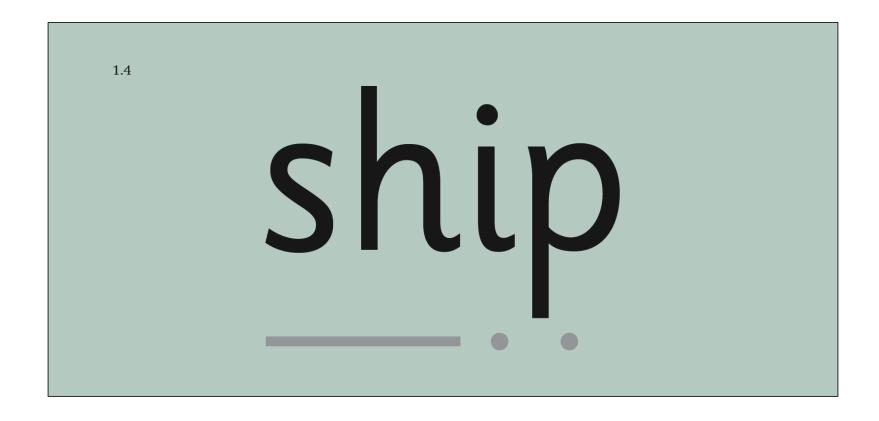
Read Write Inc. Phonics
Parents' Meeting –
Phonics Screening Check

#### What is the Phonics Screening Check?

- A word-reading test at the end of Year 1 set by the government
- Children read 40 words
- Pass mark 32 to reach the expected level for the end of Year 1.



#### 'Special Friends', 'Fred Talk', read the word





#### Nonsense words



## sheb



## glight



## ched



teb







Read Write Inc. Phonics
Parents' Meeting –
Writing

## **Getting ready to write**



#### Holding a pencil

## TYPICAL PENCIL GRASP DEVELOPMENT FOR HANDWRITING

10 Months Pincer Grasp

12-15 Months Palmar Supinate Grasp

2-3 Years Digital Pronate Grasp

3-4 Years Quadrupod Grasp









3-4 Years Static Tripod Grasp

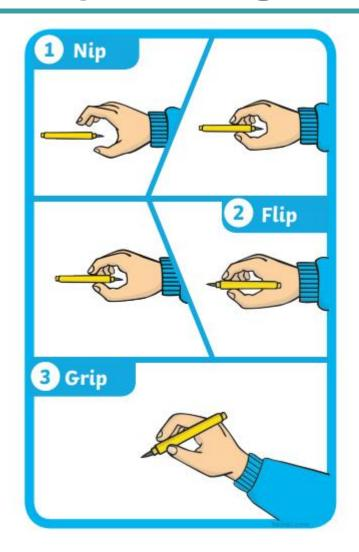




5-6 Years Dynamic Tripod Grasp



## Nip, grip, flip and pillow finger underneath






#### Writing opportunities

- Letters
- Birthday cards
- Recipes
- Shopping list
- Following their interests
- Themed notebooks and pens/pencils



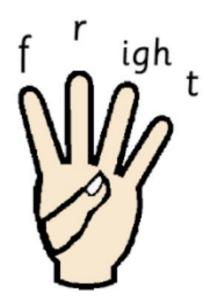


## Fred Talk for spelling











#### Online resources available

Ruth Miskin Parents' Page:

http://www.ruthmiskin.com/en/parents/

Ruth Miskin Facebook:

https://www.facebook.com/miskin.education

Free e-books for home reading:

http://www.oxfordowl.co.uk/Reading/



## Any other questions



